Apartment block







ASKING PRICE

€649,000

0

Rue du Ruisseau 44 1080 Molenbeek-saint-jean



Terraced

502 m² livable surface

246 m² land surface



6 bedrooms





Find this property on our website!



Your We Invest advisor supports you from A to Z in all your real estate projects. Working with a We Invest real estate agency means you are guaranteed personalized and professional support in the purchase and/or sale of your property.

Questions about your real estate project? We have the answers!

We Invest Bruxelles-Est



0495 23 47 50 02 318 62 66



loick.weber@weinvest.be bruxelles@weinvest.be



Place Communale d'Auderghem 1 1160 Auderghem



Real Estate Advisor



Information & visits: 02 315 51 71

Molenbeek-Saint-Jean - Close to the "Tour & Taxi" site, on a one-way street, We Invest offers you this +/- 500 m² mixed-use building. On the first floor, there's a +/- 214m2 production area (currently unoccupied), with a +/- 60m2 workshop upstairs and a small outdoor courtyard. Also on the first floor is the entrance hall giving access to the building's 3 apartments. On the 1st, 2nd and 3rd floors, 3 2-bedroom apartments with the same annoyance: a large living room giving access to a first bedroom. A kitchen adjoins the living room, with a shower room next door. The second bedroom is accessible via the kitchen. Individual electric meters. Gas and water meters. Shared gas boiler. Several cellars in the basement. The 1st floor is unoccupied, the 2nd and 3rd floors are rented. PVC double-glazed windows. A must-see!

General information

Availability	01-11-2025
Type of property	Apartment block
Year of construction	1930
Condition of the building	To renovate
Number of facades	2
Number of floors	3

Equipment

Electricity connection	Ø
TV cables	Ø
Gas connection	Ø
Sewer connection	Ø
Not fitted kitchen	Ø

Energy

Energy class	
Primary energy consumption	506 kwh/m².year
CO2 emission	99 kg
Compliance status of the oil tank	Unknown
PVC frame	9
Gas heating	9
Collective heating	9
Double glazing	

Urbanistic information

Land use designation	Residential zone
Flooding area	Flood zone

Finances

Subject to VAT

ľ	1	С



Apartment block Molenbeek-saint-jean - Price asked €649,000 Document submitted for informational purposes and is not contractual. Copyright We Invest & Partners. All rights reserved. © 2025.



Indoor

Living area	502 m²
Number of bedrooms	6
Number of bathrooms	3
Number of shower rooms	3
Number of toilets	3
Number of kitchens	1
Number of dining rooms	1
Number of living rooms	3

Outdoor


Surface area of the plot	246 m²
Number of garages	1
Number of indoor parkings	1
Number of parkings	1

Photos





Photos

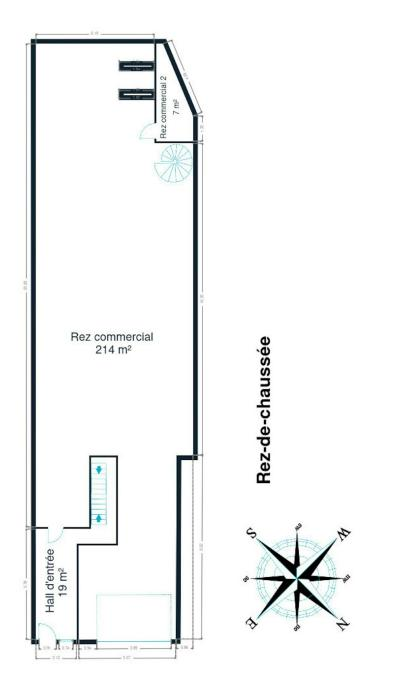




Discover all photos of this property on our website!



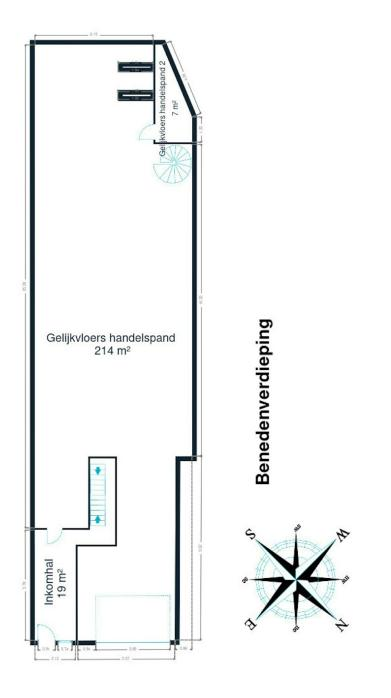




Les plans sont soumis à titre informatif et non contractuels.

Little tip: measurements are not always 100% perfect. A margin of error should be taken into account. So, before puzzling over your favorite wardrobe, apply a safety margin!





Plannen zijn louter informatief en niet contractueel.

Little tip: measurements are not always 100% perfect. A margin of error should be taken into account. So, before puzzling over your favorite wardrobe, apply a safety margin!





Les plans sont soumis à titre informatif et non contractuels.

Little tip: measurements are not always 100% perfect. A margin of error should be taken into account. So, before puzzling over your favorite wardrobe, apply a safety margin!



Plannen zijn louter informatief en niet contractueel.

Little tip: measurements are not always 100% perfect. A margin of error should be taken into account. So, before puzzling over your favorite wardrobe, apply a safety margin!

We Invest



Les plans sont soumis à titre informatif et non contractuels.

Little tip: measurements are not always 100% perfect. A margin of error should be taken into account. So, before puzzling over your favorite wardrobe, apply a safety margin!





Plannen zijn louter informatief en niet contractueel.

Little tip: measurements are not always 100% perfect. A margin of error should be taken into account. So, before puzzling over your favorite wardrobe, apply a safety margin!





Les plans sont soumis à titre informatif et non contractuels.

Little tip: measurements are not always 100% perfect. A margin of error should be taken into account. So, before puzzling over your favorite wardrobe, apply a safety margin!





Plannen zijn louter informatief en niet contractueel.

Little tip: measurements are not always 100% perfect. A margin of error should be taken into account. So, before puzzling over your favorite wardrobe, apply a safety margin!





Our Tips for a Successful Visit



Carefully review this brochure of the property, where you will find all the necessary information to ensure that your essential criteria are well covered. It is also strongly advised to make arrangements with your banker in advance to determine your lending capacity, so you can be adapt your search criteria if necessary.



BUILDING STRUCTURE

From the outside, inspect the condition of the facade, roof, frames, and windows. Inside, check the condition of loadbearing walls. Note that a small crack is not necessarily a concern, all buildings shift over the years. In case of moisture, make sure to distinguish between that caused by poor ventilation and structural dampness.



During the visit, remember to check the water pressure and the compliance of the electrical system. Also, verify the presence of an adequate number of electrical outlets, water connections (especially for the washing machine), and internet, phone, and television connections. Finally, assess the sound insulation and the quality of the ventilation system.





Access to a series of documents that will give you an idea of the building's history can be useful, such as the Dossier of Post-Interventions, which lists all the work carried out by the owner. A visit to the municipality will provide you with all the necessary information.



On the day of the visit, arrive a bit early to get familiar with the neighborhood. Check the proximity of shops, transportation, and services if it's important to you. Don't hesitate to **speak to** the neighbors and ask them some questions about the neighborhood.



Ensure that the size and layout of the rooms align with your needs. Identify storage spaces and consider the possibilities for renovating the **basement** and **attic**, as well as the available facilities for your car or bike.

ENERGY CONSUMPTION

Familiarize yourself with the energy performance and energysaving solutions in place. For this, the **PEB certificate** will be your best ally! It will provide you with a clear idea of the condition and age of various systems, the roof, insulation, and the type of glazing. You will also find valuable recommendations to further improve the energy efficiency.

FOR CONDOMINIUMS

If the property is part of an apartment building, it is referred to as a condominium. There are **common expenses** to be paid (operating and reserve funds). Inquire about the costs included in these charges: is it only for the maintenance of common areas, or does it also cover some provisions for your personal consumption? For an informed purchase, request the meeting notes of previous general meetings to know which works are planned or costs to be expected.



Calculating property costs

ON TOP OF THE PURCHASE PRICE

Contact your notary to find out the exact total amount.

The purchase price of a property is increased by taxes and additional costs, known as notary fees. These costs include registration fees, administrative costs and fees related to the purchase. If you use a mortgage to finance your purchase, mortgage costs are also added.





More information about a purchase?

Our blog, written by real estate experts, will help you get your first property purchase off on the right foot.

weinvest.be The blog!

On the website notaris.be/notaire.be you can easily do a first estimation of these costs. Please note, this is always an estimate.

Steps of buying a property



1. DETERMINE YOUR BUDGET

Based on your real income, the bank will determine your borrowing capacity. Together with your initial capital (own funds), this forms your budget.

3. MAKING AN OFFER

The owner can accept, refuse or counter-bid your offer. Be careful! Every offer is legally binding.

5. FINANCING YOUR DREAM HOME

Here, too, it is important to negotiate with several banks. By contacting multiple banks you will obtain the best loan that suits your financial situation.

7. NOTARIAL INVESTIGATION

Within a period of four months, the notary will carry out various fiscal, administrative and legal investigations. Once all information has been gathered, the deed of sale can be drawn up and reviewed.

9. TRANSFER OF OWNERSHIP

After the registration in the mortgage office by the notary, you will receive the title deed of your property with the stamps from the tax authorities. Keep these well.

2. THE SEARCH AND VISITS

The search for your dream home can begin! Define your search criteria and save them so you will be informed when a property that meets your requirements comes on the market.

4. NEGOTIATE

Ask your real estate agent or a trusted person to help you with this step. After the negotiations and initial signature, the sale is in principle final.

6. SIGNING THE SALES AGREEMENT

Once the financing is complete, the sales agreement can be signed. This makes the sale final. The agreement is signed by the estate agent or the notary.

+ You pay a deposit worth 5-10% of the purchase price.

8. SIGNATURE OF THE SALES DEED

You sign the deed of sale at the notary's office. There you will also receive the keys to your new home. You can finally move in!

+ You pay the remaining amount plus registration fees and notarial/mortgage costs.

nvest